Finsa Process

Finsa Process



Pro Max

Worktops

Fintop + Fintop Xtrim Fintop SQ

3

Fronts

Finporta

Pro

Professional series of kitchen modules that offer a wide variety of sizes, options and items that allow you to fit it into any project

Main features

Rasehoard

Fimaplast Moisture Resistant 16 mm, with a double-sided design and finish

Edge

Front section in 1 mm PVC, others in 0.4 mm PVC

Back

Fimaplast Standard 6 mm, White on both sides or design/kraft

Assembly

Allen assembly screw + Wooden peg

Packaging

Shrink wrap with MR identification

Technical specifications



Machining for MRden hanger *Hangers not



Suitable for 40/50 mm fin * Legs not included P



Rear recess with space for sockets, pipes and ventilation



Ø5 mm holes or hinges



Anti-roll Rack holder



More information

Manufactured on a 16 mm Fimaplast Moisture Resistant baseboard, it has excellence performance in humid environments. This quality of board offers an advantage in terms of hardware anchorage and flex. The melamine coating allows easy cleaning, is scratch resistant and has an antibacterial surface.















Designs



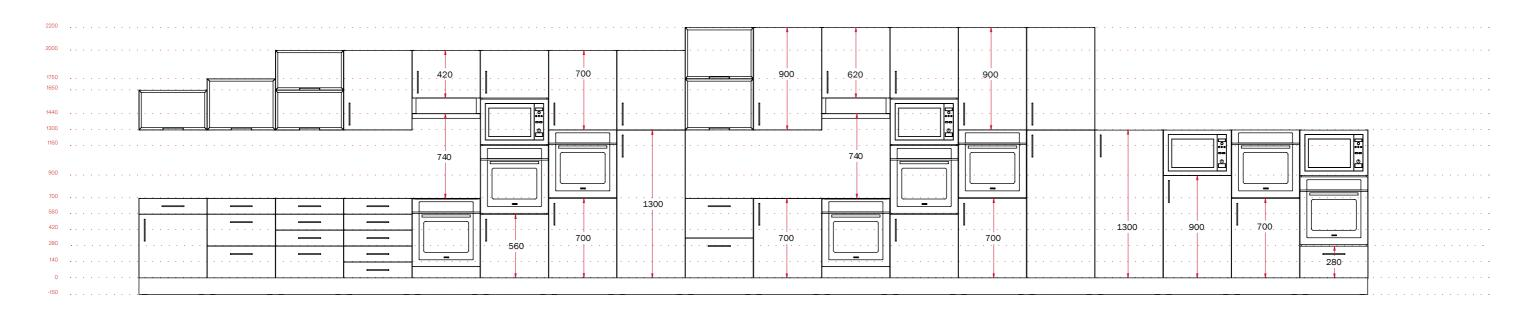
Blanco Medio Soft III



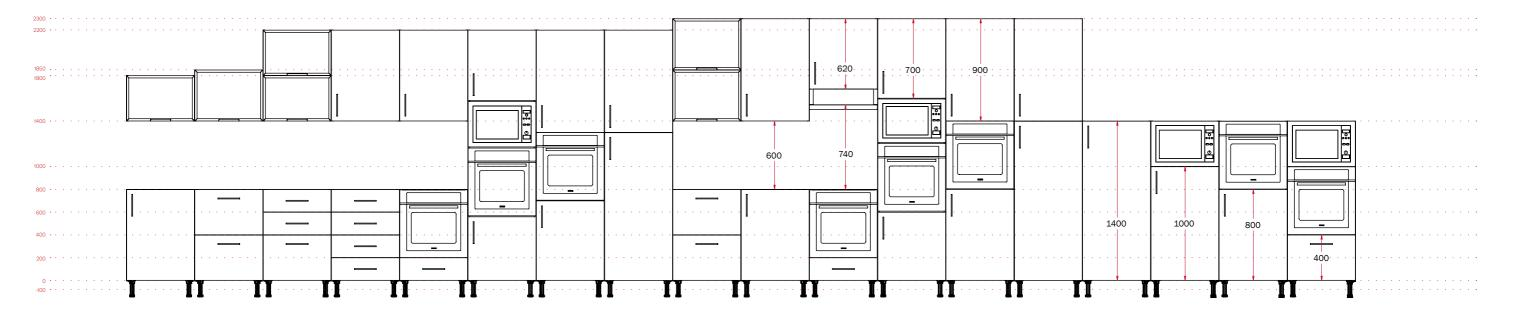
Aluminio Soft III

Pro range module diagram

Module diagram with low H70



Module diagram with low H80

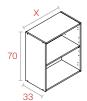



Pro

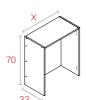
Modules

Modules Pro

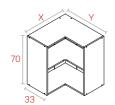
High

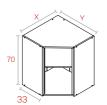




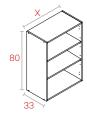


X 60 80 90



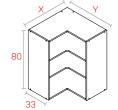


Corner Module with Chamfered Corner H70



High Module H80

X 30 35 40 45 50 60 70 80 90 100



"L" Corner Module H80



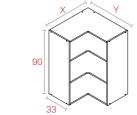
High Module H90

X 30 35 40 45 50 60 70 80 90 100



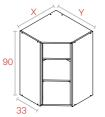
Dish drainer module H90

X 60 80 90



"L" Corner Module H90

X Y 63 x 63 64 x 65



Corner Module with Chamfered Corner H90



Hood Cover Module

H 42 62



Horizontal Module H35

X 60 80 90



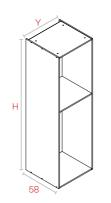
X 60 80 90



Horizontal Module H45

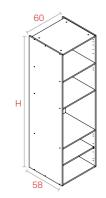
X 60 80 90

Columns



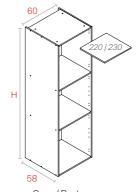
Pantry Column

	200x40	200x60	
HxY	220x40	220x60	
	230~40	23U^8U	

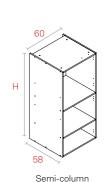


Oven+Microwave column

H 200 220 230

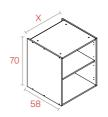


Oven / Pantry Column H 200 220 230



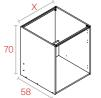
H 130 140

Low

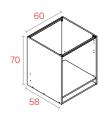


Low Module B70

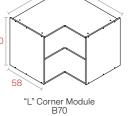
X	15	30	35	40	45	5
	60	70	80	90	100	1



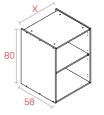
Sink Module B70



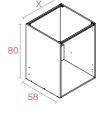
Oven Module B70



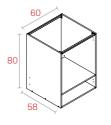
X		Υ	
93	Х	93	
94	Х	95	
108	Х	108	

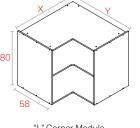


X 15 30 35 40 45 50 60 70 80 90 100 120



X 45 50 60 70 80 90 100 120





"L" Corner Module B80

		- 1	
93	Х	93	
94	Х	95	
108	~	108	

Accessoires



X 36,7 (40) 56,7 (60)



X 41,8 (45) 46,8 (50)

Availability of:

- Panels with and without groove Packs of machined side pieces
- Board for rear panels - Other module sizes
- Consult our commercial network.

Max

Modules

Max

Professional kitchen module series created to develop projects where the quality of materials and design are vital.

Main features

Fimaplast Moisture Resistant 19 mm, with double-sided design.

Front panels in 1 mm ABS, others in 0.4 mm ABS

Fimaplast standard 6 mm with double-sided design

Allen assembly screw + Wooden peg

Packaging

Shrink wrap with MR identification

Technical specifications



*Hangers not included



Suitable for 40/50 mm fin space for sockets. * Legs not included



concealed fittings





More information

Manufactured with a 19 mm Fimaplast Moisture Resistant baseboard for a more robust module that offers excellent performance in humid environments. This board quality offers an advantage in terms of hardware anchorage and flex, compared to other boards.

The melamine coating allows for easy cleaning, is scratch resistant and has an antibacterial surface.

The edges are banded with ABS.











Designs



Blanco Polar Soft III



Gris Gu Soft III

Max range module diagram

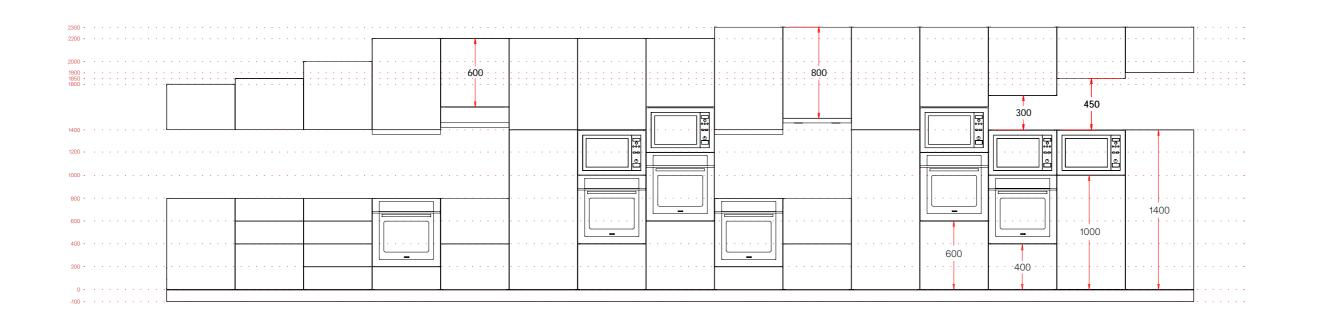
Module diagram with low H80

Extra space and ergonomics

The development of the furniture has been carried out with the aim of achieving better ergonomics, increased storage capacity, a very careful design with micro-drilled holes and shelves with invisible fixings.

The two design alternatives offered respond to clear + market trends and fit in perfectly with the best-selling kitchen fittings and fronts.





Modules Max

High



X 30 35 40 45 50 60 70 80 90 100



Upper Module H90

X 30 35 40 45 50 60 70 80 90 100



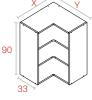
"L" Corner Module H80



Horizontal Module H40 X 60 80 90



Upper Module H60 X 60 80 90



"L" Corner Module H90

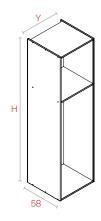




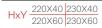
Horizontal Module H45

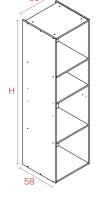
X 60 80 90

Columns



Pantry Column





Oven+Microwave column



Semi-column

Accessoires



Pack including Slotted mobile shelves

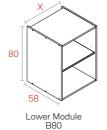
X 36,2 (40) 56,2 (60)

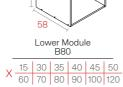
Availability of:

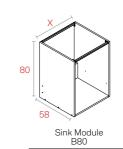
- Panels with and without groove- Packs of machined side pieces- Board for rear panels
- Other module sizes

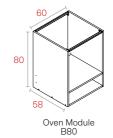
Consult our commercial network

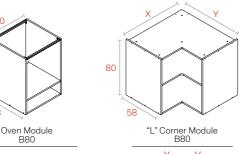
Low











Fintop+

Worktops



Kitchen worktop developed as a horizontal solution to meet the demands of everyday use. It has antibacterial protection and features a decorative design on the top, back side and insulating back edge. The technology used in the manufacture of the surface allows the worktop to comply with the tests of the kitchen standard UNE 56875.

Main features



Baseboard

SuperPan® Decor MR 30 mm - 42 kg/ud SuperPan® Decor MR38 mm - 53 kg/ud

Dimensions

3660x630 mm

Front edge

Double, postformed: 3 mm radius

Other features

Generic back edge Sealing gasket

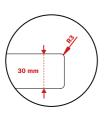
Coated counterface Protected with film

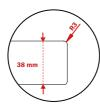
Comments

The diverse range of colours and options also allows this product to be used for other applications such as: work tables, catering furniture, etc. Availability of:

- Edge banding of each design to finish off the sides.
- Aluminium profiles for straight and corner joints.
- Worktop connection fittings
- Possibility of manufacturing counters

Profiles





More information

Range of kitchen worktops developed based on our exclusive SuperPan®, MR which gives the product high impact resistance, superior cutting quality for perfect joints and greater resistance to humid environments.

It is available in two thicknesses, 30 mm and 38 mm, providing a feeling of firmness and robustness. The entire Fintop+ range is supplied postformed on the front, giving it an image of continuity and avoiding joints that accumulate dirt.

Thanks to the technology used in the melamine coating, we can offer products with designs and textures similar to natural materials that are suitable for contact with food, easy to clean, resistant and equipped with an antibacterial treatment.

We have made a selection of decorations that incorporate exclusive designs for all tastes. Most of the items are from our Duo range, which greatly facilitates combinations with fronts and finishes, as well as using the same tones in projects with shared spaces such as kitchens that open out onto a living room.

We also manufacture counters on request.

To ensure the longest possible service life, Fintop+ worktops come with a coated counterface and edged back. We also incorporate a sealing gasket on the front to prevent water dripping into the furniture.





















Designs





30 mm

Fintop+



Finishes







Moa

A beaded stone-effect texture, matt and soft to the touch. It has a homogeneous structure that blends perfectly with various kinds of decors: cements, limestone, granite, terrazzo, rusty, etc.

Balm

Super-matt texture and a pleasant warm touch that resists fingerprint stains effectively. Balm is a very versatile finish, which works perfectly with single colours, metallic textures or marble without dulling the intensity or colours of the décor.

Antiq

Very deep texture with rustic brushed wood effect. It has a touch of warmth and a matt appearance. Its homogeneous structure is very versatile and can be combined with smooth woods as well as with rustic and planked woods.



A range of worktops manufactured using an exclusive HDF board and especially developed for horizontal application, thanks to our innovation, we achieve excellent performance and high performance and excellent hardness, which allows Xtrim worktops to be used intensively.

Main features



Core board

High performance HDF 13 mm - 27 kg/unit

3660 x 630 mm

Front side edging

Double postformed: 5 mm radius

Other features

Overlaid underside Protective film

Comments

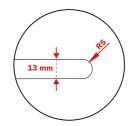
Manufactured using an exclusive HDF board and especially developed for horizontal application, thanks to our innovation, we achieve excellent performance and high performance and excellent hardness, which allows Xtrim worktops to be used intensively. It complies with the tests of the kitchen standard UNE 56875.

Also available

- Edging rolls
- Connecting bolts
- Possibility of manufacturing counters



Profiles

























Finsa Process

Worktops

Fintop Xtrim

Fintop Xtrim

Designs









72Y Mármol Blanco Balm





CARB2





Finishes

CARB2


583B Pietra Alba Moa






















CARB2





Moa

Balm

Antiq

CARB2

Fintop SQ

Fintop

Main features



A range of straight-edged worktops that combine an ultra-resistant SuperPan® MR stand with a range of decorative elements that add a modern look to the kitchen design. Easy to clean, resistant to moisture and with antibacterial surface, has edges and splashbacks to match.

Baseboard

SuperPan® Decor MR 38 mm - 53 kg/ud

Dimensions

3660 x 630 mm

Edge

ABS edge of 1 mm, guaranteeing an elegant and contemporary look in every kitchen. They have a coated back side and a generic edge on the back.

Comments

The combination of designs and textures from the range on the ultraresistant SuperPan® MR baseboard makes our Fintop SQ worktop an ideal solution for any of your projects. The ABS edge and PUR gluing, which provide greater heat and wear resistance than other materials, offer maximum guarantees for daily use. In addition, the technology used in the manufacturing of the surface allows the worktop to meet the tests of the UNE 56875 kitchen standard.

Availability of

- Splashbacks available
- Edges in rolls to finish the projects to measure
- Edge effect test available in some designs
- Hardware for joining worktops
- Possibility of manufacturing counters



More information

SuperPan® is a board composed of wood fiber faces and a core of agglomerated wood particles. It is an innovative solution patented by Finsa, which we exclusively manufacture through a continuous pressing process. This technique gives it great performance for different industrial technologies, as it combines the main advantages of MDF and particle boards. The MDF faces allow worktops made with SuperPan® to have greater impact resistance.

For our Fintop SQ range, we use the MR quality to provide maximum guarantees in humid environments.

















Designs










271B Gravity Hueso Moa

269B Gravity Arena Moa


268B Gravity Niebla Moa



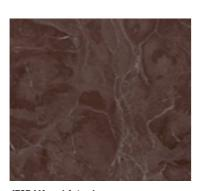




267B Gravity Marengo Moa



472B Mármol Flora Balm



473B Mármol Artemisa Balm



264B Navia Natural



6AS Roble Amazona Antiq



265B Navia Brown



Finishes



Balm

Fronts

Finporta

Postformed on two sides, for configuration of kitchen furniture fronts. These allow you to produce all kinds of combinations of doors, drawers, drawer units, etc.

Main featuress

SuperPan® Decor 19 mm, with two-sided design and finish

Length 2850 mm (useful size: 2800 mm)

Width

From 148 to 898 mm

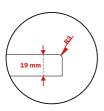
Front edge

Single, postformed: 3 mm radius

Their most common application is kitchen fronts, although they are also used as doors for wardrobes, office furniture, home furniture, contract furniture, etc.

- Counterpoint shelf
- Finished doors on request. Consult our commercial network.

Profiles







More information

SuperPan® is a high-performance material that ensures optimum surface resistance, excellent fastening of fittings and a perfect cut finish.













Fronts

Designs







91Y Roble Dafne



98V Roble Aurora Atlas



84V Roble Denver Atlas



97V Roble Colorado



41G Roble Hera



80Y Roble Hércules

Finishes



Soft III Soft texture and matte look.



Atlas Wood texture and rustic character.



Finsa

All rights reserved. No part of this catalogue may be reproduced in any form without the prior written permission of Finsa, in writing from Finsa. The designs presented in this catalogue are a reproduction. Please request a physical sample or consult our sales network before making a decision.

finsa.com f ♥ ◎ P ▶ in